

# Opti Light



Reference: OptiLight Wall Mounted sets

Document:

TVA: LU24396314 RC: B157209 IBAN: LU59 0090 0000 3471 8635 / BIC: CCRALULL www.virelux.com Tel : +352 2455 8251 1




## **TECHNICAL SPECIFICATIONS**

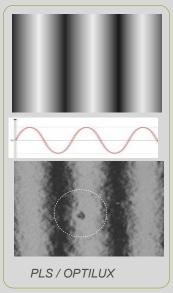
#### **PLS lighting systems**


The here described system is equipped with the VIRELUX proprietary PLS light box design. It features a dedicated, sinusoidal profile light emission, improving operator ergonomy and visual accuracy.

Explanation: small defects are more visible in grey level transition zones, than in stepped profile lighting, whilst additionally reducing the needed operator movements.

This generally translates to higher detection rates, and lower operator fatigue effects.

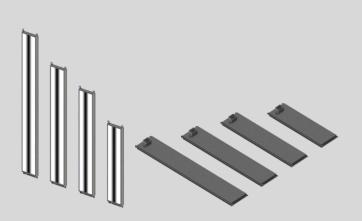






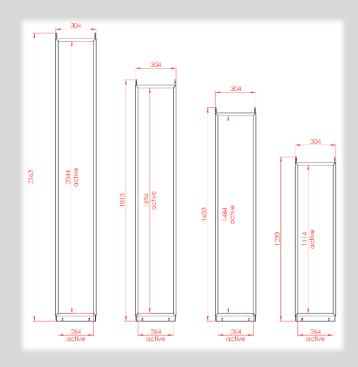
- Images showing on element PLS generated reflections.

## PLS CONFIGURATION OVERVIEW




# PLS light-boxes exist in 4 nominal sizes:

- LBM 12 with an active surface of ~1.200 x 250 mm
- LBM 15 with an active surface of ~1.500 x 250 mm
- LBM 18 with an active surface of ~1.800 x 250 mm
- LBM 21 with an active surface of ~2.100 x 250 mm





#### Wall mounted sets





One basic set consists of 3 LB's, in 4 possible lengths, mounted onto two support rails with integrated cable trays. The system is extensible by any number of additional sets of 3 LB's

#### **Technical Data:**

Sinusoïde light colour: 4.000 K

Double sinusoïde composite pattern: 4.000 K - 3.000 K - 4.000 K

LED Type: SMD 2835 Led Lifetime: >40.000 h

Luminosity: Adjustable from 1.000-3.000 Lux at 1m

Dimmable: PWM , stepless Power supply: 220V – 16A

**LBM 12** 

Active surface: 1.200 x 250 mm active Overall weight: 60 kg
Overall dimensions (HxWxT): 1.314 x 1.800 x 121 mm Rated power: 240 W

**LBM 15** 

Active surface: 1.500 x 250 mm active Overall weight: 65 kg
Overall dimensions (HxWxT): 1.684 x 1.800 x 121 mm Rated power: 320 W

**LBM 18** 

Active surface: 1.800 x 250 mm active Overall weight: 70 kg
Overall dimensions (HxWxT): 1.894 x 1.800 x 121 mm Rated power: 480 W

**LBM 21** 

Active surface: 2.100 x 250 mm active Overall weight: 75 kg
Overall dimensions (HxWxT): 2.244 x 1.800 x 121 mm Rated power: 480 W

# **Optional Features:**

# Composite pattern

Composite pattern including an additional sinusoidal center line in yellow color.

#### **Centralized power Cabinet**

Installation of an electrical cabinet regrouping all functions

## Fixing set, Wall & Ceiling

Set of fixing components for wall mount

## Fixing set, Corner (horizontal)

Set of fixing components for wall mount

TVA: LU24396314 RC: B157209 IBAN: LU59 0090 0000 3471 8635 / BIC: CCRALULL www.virelux.com Tel: +352 2455 8251 3 VIRELUX Inspection Systems sàrl Avenue Charlotte, 126 L-4531 Differdange, GD Luxembourg



